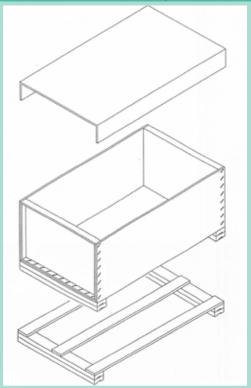
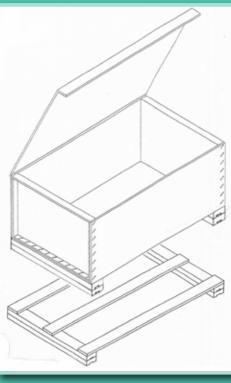
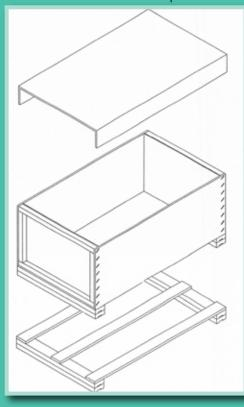
Commercial Tri Wall Box w/ Skid or Pallet option



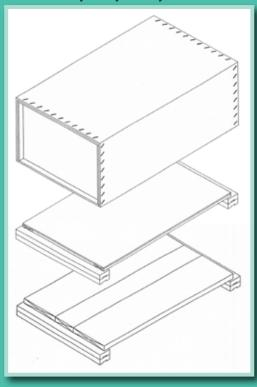
Wrap Around Tri Wall Box w/ Skid or Pallet option



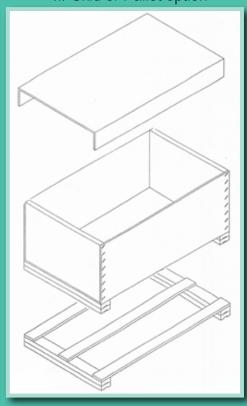
Cleated Panel Tri Wall Box w/ Skid or Pallet option



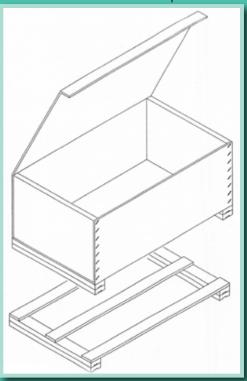
Inserted Base Tri Wall Box Heavy Duty or Plywood



Plywood End Tri Wall Box w/ Skid or Pallet option



Wrap Around w/ Plywood End w/ Skid or Pallet option



The auto cad renderings included in this document are for illustration purposes only and do not represent any specific Valley Box customer's proprietary designs. This information is intended for display and may contain confidential and/or privileged material.

Any review, retransmission, dissemination or other use of this information by persons or entitles other than the intended recipient is prohibited.

TRIPLE WALL

Lower your freight costs by reducing the weight of your packaging.

PACKAGING CHOICES IMPACT THE COST OF FREIGHT

Box ends can be constructed from plywood or tri wall and can be cleated for additional reinforcement



Compare a 48" cube triple wall box weighing in at 84 lbs vs 213 lbs for a plywood box!

Optional features

- Skids for pallet jacks or forklifts
- Heavy duty 1.5" wood deck
- Custom foam inserts
- Closing straps and buckles





Handles

Ergonomical design makes lifting safer